



DALL Broadcast Push Switch

- PC plastic shell.
- Small size, easy installation.
- . No external power supply, simply connected to the DALI bus.
- · Low voltage operation, safe and reliable.
- · Applicable to home, office, hotel, supermarket etc.
- Ordinary reset switch can achieve DALI intelligent control.













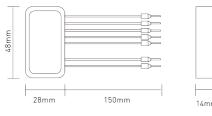
Main Characteristics

- Interface Protocol: DALI (IEC62386)
- · Power Supply: DALI Bus
- Current: ≤8mA (static)
- Working Temperature: -30°C~55°C
- · Mode: Broadcast
- Dimensions: L48×W28×H14(mm)
- Package Size: L50×W40×H30(mm)
- Weight(G.W.): 32g

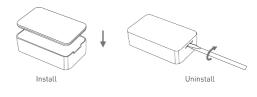


Hide this product in the switch box

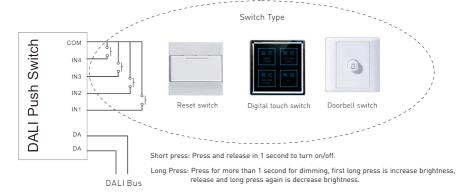
Dimensions



Installation Instruction



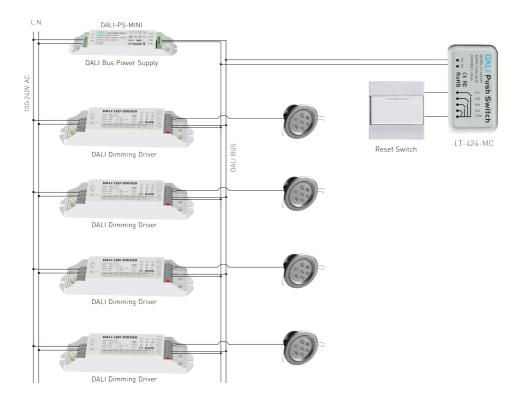
Switch Type



Connections







Installation: 1. Disconnect the power supply of all devices on the DALI bus before installing.

- 2. Connect according to the above wiring diagram. DALI bus does not distinguish plus-minus polarity. Meanwhile connected to the reset switch.
- 3. Open the shell, set up the address.

Note: This product is only suitable for the reset switch. It can be Key 1, Key 2, Key 3 or Key 4.

 $\textbf{Troubleshooting:} \ \ \text{If the switch failure occurs after pressing, please check:}$

- 1. If the connection is correct;
- 2. Make sure to use the reset switch;
- 3. Check if the DALI power output is stable.